# Office Chair Range CATALOGUE















# The Chair with a 10 year Warranty

The sleek and ergonomically developed MIRA Mesh range is designed for superior comfort. With an industry leading and unrivaled 10 year warranty, this chair is a high performer because it offers amazing versatility, practicality, durability and unrivaled comfort. This innovative chair can be adjusted to suit all users because it sports an adjustable headrest, a fully adjustable lumbar support, 3D armrests and a synchronous swivel & tilt mechanism with integrated seat depth adjustment.

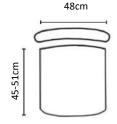
### Features:

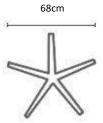
- Black mesh backrest with fully adjustable lumbar support.
- MIRA Mesh Executive and MIRA Mesh Task chair option available
- Synchronous mechanism with 4 locking positions and seat-depth adjustment.
- Adjustable upholstered headrest for the MIRA Mesh Executive option.
- Upholstered seat with automotive grade high-density moulded foam.
- Gas height adjustment.
- Adjustable armrests with 3 degrees of freedom and polyurethane pad.
- 680mm diameter black nylon 5 star base with 60mm castors for improved maneuvrability.
- 150kg weight capacity.
- 5-Star Ergonomic Rating
- 10 Year Warranty
- BIFMA Tested

### MIRA SPECIFICATIONS

Mira Executive Mira Task



















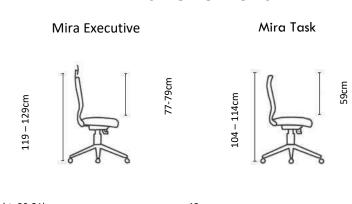
# The Chair with a 10 year Warranty

The sleek and ergonomically designed MIRA Upholstered range is not only designed for superior comfort, but it is built to last! With an adjustable headrest and lumbar support, 3D armrests and a synchronous swivel & tilt mechanism with integrated seat depth adjustment; this innovative chair can be adjusted to suit every user. With a 10 year warranty, the MIRA Upholstered chair is a high performance chair that offers versatility, practicality, durability and 5-Star ergonomic comfort.

### Features:

- MIRA Upholstered Executive and MIRA Upholstered Task chair option available
- Synchronous mechanism with 4 locking positions and seat-depth adjustment.
- Adjustable upholstered headrest for the MIRA Upholstered Executive option.
- Upholstered back and seat with automotive grade high-density moulded foam.
- Gas height adjustment.
- Adjustable armrests with 3 degrees of freedom and polyurethane pad.
- 680mm diameter black nylon 5 star base with 60mm castors for improved maneuvrability.
- 150kg weight capacity
- 5-Star Ergonomic Rating
- 10 Year Warranty
- BIFMA Tested

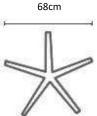
### MIRA SPECIFICATIONS























# **Tough Enough for 10 Years**

The FIREFLY range is designed for a tough 24/7 control-room environment. Whether it is monitoring CCTV, emergency response lines, air traffic or any other 24/7 control-room, the chairs required for these applications need to be exceptionally well designed and extremely durable. The Firefly heavy duty chair is designed and built for precisely this application. With a fully adjustable headrest and lumbar support, 3D armrests and a synchronous swivel & tilt mechanism with integrated seat depth adjustment, this innovative chair can easily be setup to suit any 24/7 control-room operator. With its 5-Star ergonomic rating, the Firefly has every modern ergonomic feature necessary for comfortable sitting. By including a 10 year warranty, the Firefly becomes a control-room chair par excellence.

### Features:

- Black mesh backrest with fully adjustable lumbar support.
- FIREFLY Executive and FIREFLY Task chair option available.
- Synchronous mechanism with 3 locking positions and seat-depth adjustment.
- Adjustable upholstered headrest for the FIREFLY Executive option.
- Upholstered seat with automotive grade high-density moulded foam.
- Gas height adjustment.
- Adjustable armrests with 3 degrees of freedom and polyurethane pad.
- 680mm diameter black nylon 5 star base with 60mm castors for improved maneuvrability.
- 150kg weight capacity
- 5-Star Ergonomic Rating
- 10 Year Warranty
- BIFMA Tested

### FIREFLY SPECIFICATIONS

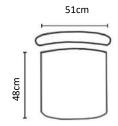
Firefly Executive Firefly Task

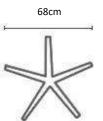
70-78cm

113-131cm

104-114cm



















The ALYA chair understands that some people demand the ultimate performance from their office chair. The Alya is a true breakthrough in seating design that delivers a personal seating experience that responds to the unique movements of your body. The Alya is for the executive at the forefront of their field, the high-flyer, the go-getter. This is your throne and just like the vehicle you drive, your chair needs to perform giving you the comfort and support throughout your 12 hour day. When the day is done and the deals have been won, you will still have the energy to celebrate because the Alya is the Ultimate Performer. The Alya is not just another office chair....it's a way of life!

### Features:

- Premium Black mesh backrest with fully adjustable lumbar support.
- Independent backrest angle adjustment by 10 degrees.
- ALYA Executive and ALYA Task chair option available.
- Wire-controlled synchronous mechanism with 15 locking positions and seat-depth adjustment.
- Upholstered headrest with 5 levels of height adjustment; 45 degree rotation and 35 degree angle adjustment.
- Upholstered seat with automotive grade high-density moulded foam.
- Gas height and backrest tilt adjustment through the smart-shift paddle design.
- Fully adjustable armrests with 4 degrees of freedom and polyurethane pad.
- 700mm diameter black nylon 5 star base with 65mm castors for improved maneuvrability.
- Quality Certification by BIFMA
- Ergonomic Certification by TÜV SÜD
- Environmental Certification by GREENGUARD
- 150Kg Weight Rating
- 5-Star Ergonomic Rating
- 10 Year Warranty

### TRIPLE ACCREDITATION







**ENVIRONMENTAL** 













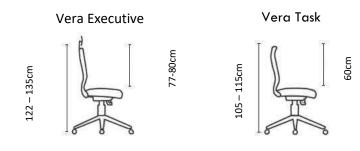
# **Comfort Guaranteed**

The 5-Star ergonomically designed VERA Mesh range is shaped for the future! With an adjustable lumbar support and 4D armrests, synchronous swivel & tilt mechanism with integrated seat depth adjustment, this innovative chair can easily be adjusted to suit every user. The VERA Mesh chair is synonymous with supreme comfort. With its contemporary styling, mesh backrest and upholstered seat, the sophisticated Vera is a valuable asset to any organisation.

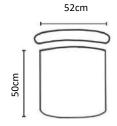
### Features:

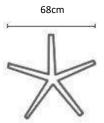
- Dark Grey mesh backrest with fully adjustable lumbar support.
- VERA Mesh Executive and VERA Mesh Task chair option available.
- Weight Sensitive Synchronous mechanism with 4 locking positions and seat depth adjustment.
- Adjustable upholstered headrest for the VERA Mesh Executive option.
- Upholstered seat with automotive grade high-density moulded foam.
- Gas height adjustment.
- Adjustable armrests with 4 degrees of freedom and polyurethane pad.
- 680mm diameter black nylon 5 star base with 60mm castors for improved maneuvrability.
- 150Kg Weight Rating
- 5-Star Ergonomic Rating
- 10 Year Warranty
- BIFMA Tested

### **VERA SPECIFICATIONS**





















# **Supreme Comfort**

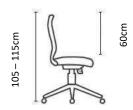
The ergonomically designed VERA Upholstered Task chair is shaped for the future! With 4D armrests, and synchronous mechanism with integrated seat depth adjustment, this innovative chair can easily be adjusted to suit absolutely any user. The Vera range is synonymous with *supreme comfort*. With its contemporary styling, upholstered seat and backrest, this highly sophisticated chair enhances productivity and is a valuable asset to any work space.

### Features:

- Dark Grey upholstered backrest with integral lumbar support.
- Weight Sensitive Synchronous mechanism with 4 locking positions and seat depth adjustment.
- Upholstered seat and back with high-density moulded foam.
- Gas height adjustment.
- Adjustable armrests with 4 degrees of freedom and polyurethane pad.
- 680mm diameter black nylon 5 star base with 60mm castors for improved maneuvrability.
- 150Kg Weight Rating
- 5-Star Ergonomic Rating
- 10 Year Warranty
- BIFMA Tested

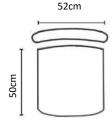
### **VERA SPECIFICATIONS**

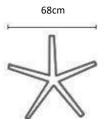
Vera Task























# **Unbridled Comfort**

The ALULA range is a manifestation of the interplay between material and technology. With ergonomic features such as an adjustable lumbar support, 3D height adjustable armrests, adjustable head rest and synchronous swivel & tilt mechanism with integrated seat depth adjustment, the innovative ALULA chair can easily be adjusted to suit any user. The ALULA range has a sleek, slimline back rest frame covered with a high performance mesh. As a result, making the ALULA range a highly desirable chair for executive or task workstations.

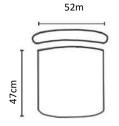
### Features:

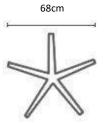
- Black mesh backrest with fully adjustable lumbar support.
- ALULA Executive and ALULA Task chair option available.
- Weight-Sensitive Synchronous mechanism with 4 locking positions and seat depth adjustment.
- Adjustable upholstered headrest for the ALULA Executive Option.
- Upholstered seat with automotive grade high-density moulded foam.
- Gas height adjustment.
- Adjustable armrests with 3 degrees of freedom and polyurethane pad.
- 680mm diameter black nylon 5 star base with 60mm castors for improved maneuvrability.
- 120Kg Weight Rating
- 5-Star Ergonomic Rating
- 5 Year Warranty
- BIFMA Tested

### **ALULA SPECIFICATIONS**

Alula Executive Alula Task



















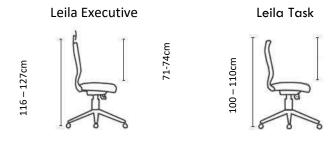
# **Shaping Your Horizons**

Sleek, modern and incredibly versatile, the LEILA range offers simple sophistication for the way you work with a multitude of features. With 2D height adjustable armrests, an adjustable headrest, adjustable lumbar support and a mesh backrest, the Leila is built for comfort. By including a synchronous swivel & tilt mechanism with integrated seat depth adjustment as a standard feature, the LEILA chair is an all-rounder that offers versatility and superior ergonomic comfort.

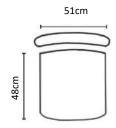
### Features:

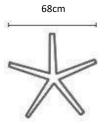
- Black mesh backrest with fully adjustable lumbar support.
- LEILA Executive and LEILA Task chair option available.
- Synchronous mechanism with 3 locking positions and seat depth adjustment.
- Adjustable mesh headrest for the LEILA Executive option.
- Upholstered seat with automotive grade high-density moulded foam.
- Gas height adjustment.
- Adjustable armrests with 2 degrees of freedom and polyurethane pad.
- 680mm diameter black nylon 5 star base with 60mm castors for improved maneuvrability.
- 120Kg Weight Rating
- 5-Star Ergonomic Rating
- 5 Year Warranty
- BIFMA Tested

## LEILA SPECIFICATIONS





















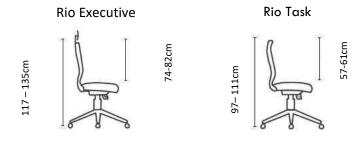
# **Wellbeing Enforcer**

The Rio Mesh range offers a winning combination of good looks and sophisticated technology. Fashioned with a premium grade two tone, black & grey mesh backrest, an infinite lock synchronous mechanism and adjustable armrests, the Rio Mesh chair is both aesthetically pleasing and exceptionally versatile. The ergonomic design boasts a contoured backrest which provides enhanced lower back support, while the moulded foam seat guarantees greater comfort no matter how long you're sitting behind your desk or around the boardroom table.

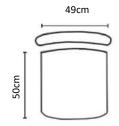
### Features:

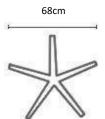
- Height adjustable, 2 tone grey/black mesh backrest with fully adjustable lumbar support.
- Rio Executive and RIO Task chair option available
- Deluxe 2-Lever infinite lock synchronous mechanism.
- Adjustable mesh headrest for the Rio Executive option.
- Upholstered seat with automotive grade high-density moulded foam.
- Gas height adjustment.
- Adjustable armrests with polyurethane pad.
- 680mm diameter black nylon 5 star base with 60mm castors for improved maneuvrability.
- 120Kg Weight Rating
- 5-Star Ergonomic Rating
- 5 Year Warranty

### **RIO SPECIFICATIONS**





















# **Versatility Personified**

Oozing with stylish good looks to ensure that it is not out of place in any office, the ELARA range offers a cost effective solution to just about any seating application. Fashioned with a state of the art mesh backrest and nylon base, this swivel chair is designed to last. The ELARA chair is aesthetically pleasing and versatile, and can be found not just in an executive or task office, but also in boardrooms and training facilities.

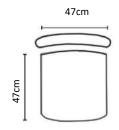
### Features:


- Black mesh backrest.
- ELARA Executive and ELARA Task chair option available.
- Swivel & Tilt Single Lock mechanism with tension adjustment.
- Adjustable mesh headrest for the ELARA Executive option.
- Upholstered seat with automotive grade high-density moulded foam.
- Gas height adjustment.
- Adjustable armrests with polyurethane pad.
- 680mm diameter black nylon 5 star base with 60mm castors for improved maneuvrability.
- 120Kg Weight Rating
- 2-Star Ergonomic Rating
- 5 Year Warranty

### **ELARA SPECIFICATIONS**

Elara Executive Elara Task



















# **Be Very Excited!**

The ECLIPSE range is designed to excite! Manufactured locally using advanced ecofriendly technology, the Eclipse mesh back chair offers exceptional ergonomic comfort at an affordable price. Featuring a polyester mesh backrest, a height adjustable lumbar support and a synchro mechanism, the Eclipse demonstrates Karo's commitment to both modern office chair design and workplace ergonomics.

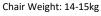
### Features:

- Enhanced comfort through its hi-tech polyester MESH backrest.
- Height adjustable lumbar support.
- ECLIPSE Executive, ECLIPSE Task and ECLIPSE Visitors chair options available.
- Synchronous mechanism with single locking position.
- Adjustable upholstered headrest for the ECLIPSE executive option.
- Upholstered seat with automotive grade high-density moulded foam.
- Gas height adjustment.
- Choice of armrests, including GALAXY and 4D STAR adjustable arms.
- 680mm diameter black nylon 5 star base with 60mm castors for improved maneuvrability.
- 120Kg Weight Rating
- 3-Star Ergonomic Rating
- 5 Year Warranty

### **ECLIPSE SPECIFICATIONS**

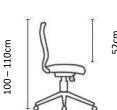
**Eclipse Executive** 



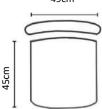




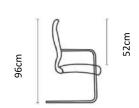
**Eclipse Task** 

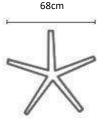






**Eclipse Visitors** 

















# **Aesthetics Meets Comfort**

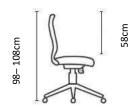
Combining a slim modern design with smooth contours, the Nika office chair is a textbook example where aesthetics meets comfort. The ergonomic design of the Nika incorporates a swivel & tilt mechanism with a stylish mesh backrest and upholstered seat. This sophisticated chair provides a cost-effective solution to all application ranging from workstations to training rooms, boardrooms and executive offices.

### Features:

- Dark Grey mesh backrest.
- Swivel & Tilt Single Lock mechanism with tension adjustment.
- Gas seat height adjustment.
- Polypropylene armrests.
- 680mm diameter black nylon 5 star base with 60mm castors for improved maneuvrability.
- 120Kg Weight Rating
- 3-Star Ergonomic Rating
- 5 Year Warranty
- BIFMA Tested

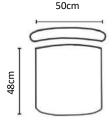
### **NIKA SPECIFICATIONS**

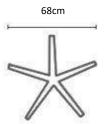
### Nika Executive



















# Not all chairs are made equal

The EQUINOX range offers superlative ergonomic comfort and support. The numerous hitech features include an adjustable lumbar support, self-adjusting synchronous mechanism and Dual Density seat foam, all of which combine to give the Equinox a 4 Star ergonomic rating. The combination of these advanced features improves posture and maximises workplace efficiency. Let the EQUINOX range complete your work space with matching EQUINOX Executive, EQUINOX Task and Visitors chairs.

### Features:

- · Enhanced comfort through its hi-tech polyester MESH backrest that 'moulds' itself to the shape of your back and improves air circulation.
- Height adjustable lumbar support.
- EQUINOX Executive, EQUINOX Task and EQUINOX Visitors chair options available.
- Weight Sensitive Synchronous mechanism with 3 locking positions.
- Adjustable upholstered headrest for the EQUINOX Executive option.
- Upholstered seat with Dual Density moulded foam.
- Gas height adjustment.
- Choice of armrests, including GALAXY and 4D STAR adjustable arms, or TRIAD fixed height armrests.
- 680mm diameter black nylon 5 star base with 60mm castors for improved maneuvrability.
- 120Kg Weight Rating
- 4-Star Ergonomic Rating
- 5 Year Warranty

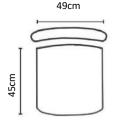
### **EQUINOX SPECIFICATIONS**

**Equinox Executive** 

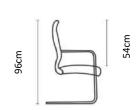









**Equinox Visitors** 















# Fusing Style and Ergonomics

Quite simply, the ACTIV range is designed to impress! With its state of the art design, 3-D Mesh backrest with an adjustable lumbar support, multi-adjustable arm rests and the use of either recycled or recyclable materials, the ACTIV range demonstrates Karo's commitment to both modern office chair design and environmental sustainability.

The ACTIV range carries a medical endorsement for its ergonomic features by Dr JJ Gilau, specialist in neck, back and shoulder pain rehabilitation.

### Features:

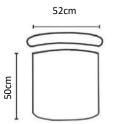
- 3-D Lite, black MESH backrest which moulds to the shape of your back.
- Fully adjustable lumbar support with height and depth adjustment.
- ACTIV Executive, ACTIV Task and ACTIV Visitors chair options available.
- Frontal-pivot synchronous mechanism with 5 locking positions.
- Adjustable upholstered headrest for the ACTIV Executive Option.
- Upholstered seat with automotive grade high-density moulded foam.
- Gas height adjustment.
- Adjustable armrests with 3 degrees of freedom and polyurethane pad.
- 700mm diameter black nylon 5 star base with 50mm castors.
- 150Kg Weight Rating
- 5-Star Ergonomic Rating
- 10 Year Warranty
- BIFMA Tested and Medically Endorsed

### **ACTIV SPECIFICATIONS**












**Activ Visitors** 







# Beauty and creativity meets functionality

Designed by Claudio Francesco Bellini, the Cre8 range has a colourful mesh backrest option. The optional Soft Pad in the lumbar area provides a 5-Star ergonomic experience. The Cre8 chair has a synchronous mechanism, 3D adjustable armrests plus an optional fully adjustable headrest. This highly rated ergonomic chair is suitable for any corporate or home office environment.

### Features:

- Black, Grey or Orange mesh backrest.
- Optional lumbar support cushion.
- Cre8 Executive and Cre8 Task chair option available.
- Synchronous mechanism with 4 locking positions and seat-depth adjustment.
- Adjustable upholstered headrest for Cre8 Executive option.
- Upholstered seat with automotive grade high-density moulded foam.
- Gas height adjustment.
- Adjustable armrests with 3 degrees of freedom and polyurethane pad.
- 680mm diameter black nylon 5 star base with 60mm castors for improved maneuvrability.
- 120Kg Weight Rating
- 5-Star Ergonomic Rating
- 5 Year Warranty
- BIFMA Tested



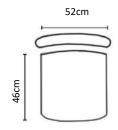


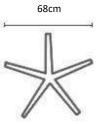
























# When Common Sense makes sense

The FUSE range uses a Hi-tech Dur-Lite mesh backrest which 'moulds' itself to the shape of your back and allows a constant airflow. This prevents heat entrapment commonly associated with upholstered backrests. The modern design of the Fuse complements any environment, and ergonomic features like a synchronous seat and back movement, adjustable lumbar support and multi-adjustable armrests, make this an affordable 5-Star rated ergonomic chair.

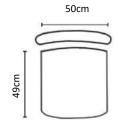
### Features:

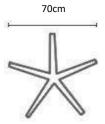
- Dur-Lite, black MESH backrest which moulds to the shape of your back.
- Height adjustable lumbar support.
- FUSE Executive and FUSE Task chair options available.
- Synchronous mechanism with 4 locking positions.
- Adjustable upholstered headrest for the FUSE Executive Option.
- Upholstered seat with automotive grade high-density moulded foam.
- Gas height adjustment.
- Adjustable armrests with 2 degrees of freedom and polyurethane pad.
- 680mm diameter black nylon 5 star base with 60mm castors for improved maneuvrability.
- 120Kg Weight Rating
- 4-Star Ergonomic Rating
- 5 Year Warranty

### **FUSE SPECIFICATIONS**

Fuse Executive Fuse Task



















# **Exceeding Expectations**

The STELLAR Mesh Executive range is fully-comprehensive and is complemented by the matching STELLAR Task and STELLAR Visitors\_chairs. The unique mesh material used in the STELLAR has very little 'give' or elasticity thereby providing a considerably higher level of support. Enhance the décor of our offices with a chair range that won't break your budget!

### Features:

- Enhanced comfort through its hi-tech MESH backrest that 'moulds' itself to the shape of your back.
- STELLAR Mesh Executive, STELLAR Task and STELLAR Visitors chair options available.
- Synchronous mechanism with 5 locking positions.
- Upholstered seat with automotive grade high-density moulded foam.
- Gas height adjustment.
- Choice of armrests, including GALAXY and 4D STAR adjustable arms, or LYRA fixed height armrests.
- 680mm diameter black nylon 5 star base with 60mm castors for improved maneuvrability.
- 120Kg Weight Rating
- 3-Star Ergonomic Rating
- 5 Year Warranty

### STELLAR SPECIFICATIONS

Stellar Executive

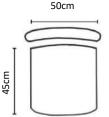


Chair Weight: 15-16kg



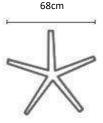
Stellar Task





Stellar Visitors

















# **Exceeding Expectations**

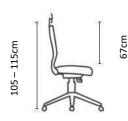
The STELLAR Upholstered Executive range is fully-comprehensive and is complemented by the matching STELLAR Task and STELLAR Visitors chairs. The upholstery on the STELLAR backrest is crafted *ove*r the unique mesh material used in the STELLAR Mesh Range. The unique mesh material used in the STELLAR has very little 'give' or elasticity thereby providing a considerably higher level of support. Enhance the décor of our offices with a chair range that won't break your budget!

#### Features:

- Upholstery crafted over the mesh material.
- STELLAR Upholstered Executive, STELLAR Upholstered Task and STELLAR Upholstered Visitors chair options available.
- Synchronous mechanism with 5 locking positions.
- Upholstered seat with automotive grade high-density moulded foam.
- Gas height adjustment.
- Choice of armrests, including GALAXY and 4D STAR adjustable arms, or LYRA fixed height armrests.
- 680mm diameter black nylon 5 star base with 60mm castors for improved maneuvrability.
- 120Kg Weight Rating
- 3-Star Ergonomic Rating
- 5 Year Warranty

#### STELLAR SPECIFICATIONS

Stellar Executive

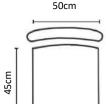


Chair Weight: 14-15kg



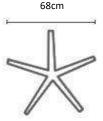
Stellar Task





Stellar Visitors

















# **Timeless Classic**

The Jupiter Executive High Back chair never fails to impress. This timeless classic with deluxe black faux leather upholstery, chrome armrests and a polished aluminium 5-star base, ensures that the Jupiter stands out from the crowd. This luxurious chair offers style and versatility for all meeting and executive office environments.

#### Features:

- Faux leather upholstery on seat and backrest.
- Swivel & Tilt Single Lock mechanism with tension adjustment.
- Gas seat height adjustment.
- Chrome armrests with upholstered polyurethane pad.
- 700mm diameter polished aluminium 5 star base with 60mm castors for improved maneuvrability.
- 120Kg Weight Rating
- 3-Star Ergonomic Rating
- 2 Year Warranty

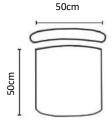
#### JUPITER SPECIFICATIONS


#### **Jupiter Executive**



Chair Weight: 19kg



















# **Stunning Good Looks**

The Calibra Executive High-Back Chair. Finally a chair with all the key features and comfort of an upscale executive chair at a fraction of the cost. The stunning good looks of the Calibra are brought about through the intelligent combination of black faux leather upholstery, a polished aluminum 5-star base and chrome armrests. With ergonomic features that include seat height adjustment and a lockable swivel & tilt mechanism, the Calibra will enhance any executive office.

#### Features:

- Faux leather upholstery on seat and backrest.
- Swivel & Tilt Single Lock mechanism with tension adjustment.
- Gas seat height adjustment.
- Chrome fixed armrests with upholstered polyurethane pad.
- 700mm diameter polished aluminium 5 star base with 60mm castors for improved maneuvrability.
- 120Kg Weight Rating
- 3-Star Ergonomic Rating
- 2 Year Warranty

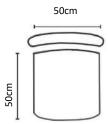
#### CALIBRA SPECIFICATIONS

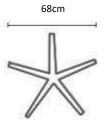
#### Calibra Executive























# **Viking Strength**

The Viking Heavy Duty executive chair. The robust construction and 180kg weight capacity ensures that the Viking is a chair that will accommodate everyone in your office. With a steel reinforced mechanism and lumbar support, black faux leather upholstery and a polished aluminum 5-star base, the Viking lives up to its Scandinavian heritage for strength and durability. Standard ergonomic features include seat height adjustment and a lockable swivel & tilt mechanism.

#### Features:

- Faux leather upholstery on seat and backrest.
- Reinforced Swivel & Tilt Single Lock mechanism with tension adjustment.
- Heavy-Duty Gas seat height adjustment.
- Steel armrest construction with upholstered polyurethane pads.
- 700mm diameter polished aluminium 5 star base with 60mm castors for improved maneuvrability.
- 180kg weight capacity
- 3-Star Ergonomic Rating
- BIFMA Tested
- 2 Year Warranty

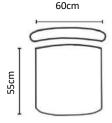
#### VIKING SPECIFICATIONS


#### Viking Executive



Chair Weight: 20kg







# HEATHROW 24/7











# Strength Beyond All Expectations

The SABS certified HEATHROW 24/7 Heavy Duty Chair. Control rooms and call centres require a seating solution that exceeds all design standards associated with task chairs used in a conventional office environment. The Heathrow 24/7 heavy duty chair was specifically designed by Karo to meet the highly demanding 24 hour, 7 days a week work environment. Quite simply, all the components used in the Heathrow have been designed to out-perform and out-last any conventional task chair. With its classical style and 5-star ergonomic rating, the Heathrow provides strength and comfort beyond all expectations.

#### Features:

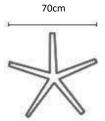
- Fully upholstered back and seat.
- Heathrow Executive and Heathrow Task chair option available.
- · Heavy Duty Free-Float mechanism.
- Independently adjustable seat angle that can be locked in any desired position with seat depth adjustment.
- Upholstered seat with automotive grade high-density moulded foam.
- Heavy Duty Gas height adjustment.
- Choice of armrests, including height adjustable or fixed height Stratos arm which is fitted to the mechanism for optimum strength.
- 700mm diameter polished aluminium 5 star base with 60mm castors for improved maneuvrability.
- 180kg weight capacity
- 5-Star Ergonomic Rating
- 5 Year Warranty
- SABS Tested

### **HEATHROW 24/7 SPECIFICATIONS**

# Heathrow Executive Heathrow Task

















# **Timeless Elegance**

The ORION range will impress with its timeless elegance. Fully upholstered in a covering of your choice, the Orion provides superior comfort at an affordable price. As you would expect, the Orion is supplied with standard ergonomic features like easy height adjustment, synchronous seat and back movement, and a choice of armrests. Quite simply....classical elegance.

#### Features:

- Upholstered backrest with integral lumbar support.
- ORION executive, ORION Task and ORION Visitors chair options available.
- Synchronous mechanism with 5 locking positions.
- Upholstered seat with automotive grade high-density moulded foam.
- Wide choice of Upholstery Fabrics
- Gas height adjustment.
- Choice of armrests, including GALAXY and 4D STAR adjustable arms.
- 680mm diameter polished aluminium 5 star base with 60mm castors for improved maneuvrability.
- 120Kg Weight Rating
- 2-Star Ergonomic Rating
- 5 Year Warranty

#### **ORION SPECIFICATIONS**

Orion Executive



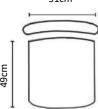




Orion Task

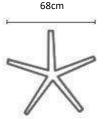


51cm



**Orion Visitors** 

















# Strength...when it matters!

Whether it's monitoring CCTV, emergency response lines or air traffic control-rooms, the chairs used in these applications need to be exceptionally well designed and extremely tough. The HERCULES is designed and built for precisely this environment. The Hercules Heavy-Duty chair is rated to 150kg and provides ergonomic seating comfort throughout the working day.

#### Features:

- Upholstered backrest with integral lumbar support
- Virtually indestructible heavy duty wooden shell.
- Heavy duty DONATI 4-lock frontal pivot mechanism rated for a 150kg operator weight.
- An extra-wide wide 'waterfall' shaped seat made from automotive-grade highdensity moulded foam.
- One-touch height adjustment.
- Adjustable armrests fitted to the mechanism for optimum strength.
- 680mm diameter black nylon 5 star base with 60mm castors for improved maneuvrability.
- 150Kg Weight Rating
- 3-Star Ergonomic Rating
- 5 Year Warranty

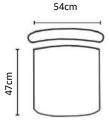
#### HERCULES SPECIFICATIONS

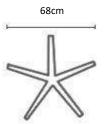
#### Hercules























# **Classic Statement**

The SANTO range is impressive with its classic design. From the outset, the Santo was designed to support your upper and lower back. With easy height adjustment, synchronous seat and back movement, and a choice of armrests, the Santo is an affordable and valuable asset in any executive office environment.

#### Features:

- Upholstered backrest with integral lumbar support.
- SANTO Executive, SANTO Task and SANTO Visitors chair options available.
- Synchronous mechanism with 5 locking positions.
- Upholstered seat with automotive grade high-density moulded foam.
- Gas height adjustment.
- Choice of armrests, including GALAXY and 4D STAR adjustable arms, or TRIAD fixed height armrests.
- 680mm diameter black nylon 5 star base with 60mm castors for improved maneuvrability.
- 120Kg Weight Rating
- 2-Star Ergonomic Rating
- 5 Year Warranty

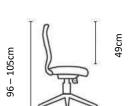
#### SANTO SPECIFICATIONS

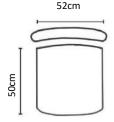
Santo Task

Santo Executive

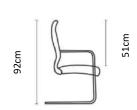









Santo Visitors

















# **Medically Sound!**

Are you suffering from lower back pain or can't you get comfortable in any chair? If so, then the Form Task Chair is the answer!

Recommended and endorsed by physiotherapists and ergonomists, the Form can be adjusted to suit ANY user. Unlike most other chairs, the Form's free-float mechanism allows the angle and height of the backrest, the seat angle, and the armrests to be independently adjusted and locked into the desired position. This allows the Form to be setup to suit even the most demanding of users. With recyclable components, the Form task chair demonstrates Karo's commitment to both modern office chair design and environmental sustainability.

#### **Features:**

- Height adjustable backrest with a *Permanent Contact* that allows the backrest to either be in constant contact with the user, or locked in position.
- Free-Float Mechanism with an independently adjustable seat angle that can be locked in any desired position.
- Upholstered seat and back with automotive grade high-density moulded foam.
- Choice of armrests, including GALAXY and 4D STAR adjustable arms, or TRIAD fixed height armrests.
- 680mm diameter black nylon 5 star base with 60mm castors for improved maneuvrability.
- Karo's unique rigid NUGEN footring with durable chrome outer-ring and nylon support structure.
- Various seat heights, viz. 440-570mm (no footring), 580-680mm (with Nugen footring), 650-750mm (with Nugen footring), 680-810mm (with Nugen footring), 750-880mm (with Nugen footring).
- 120Kg Weight Rating
- 4-Star Ergonomic Rating
- 5 Year Warranty

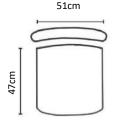
#### FORM2 SPECIFICATIONS


#### FORM2



Chair Weight: 15-17kg



















# **Beyond Good Design!**

Are you suffering from lower back pain or can't you get comfortable in any chair? If so, then the ECOFORM chair may be the answer!

The ECOFORM comes from the same family as the FORM and FORM SQUARED, but has a more contemporary shaped backrest. Recommended and endorsed by physiotherapists and ergonomists, the EcoForm can be adjusted to suit ANY user. Unlike most other chairs, the EcoForm's free-float mechanism allows the angle and height of the backrest, the seat angle, and the armrests to be independently adjusted and locked into the desired position. This allows the chair to be setup to suit even the most demanding of users. With recyclable components, the EcoForm task chair demonstrates Karo's commitment to both modern office chair design and environmental sustainability.


#### Features:

- Height adjustable backrest with a *Permanent Contact* that allows the backrest to either be in constant contact with the user, or locked in position.
- Free-Float Mechanism with an independently adjustable seat angle that can be locked in any desired position.
- Upholstered seat and back with automotive grade high-density moulded foam.
- Choice of armrests, including GALAXY and 4D STAR adjustable arms, or TRIAD fixed height armrests.
- 680mm diameter black nylon 5 star base with 60mm castors for improved maneuvrability.
- Karo's unique rigid NUGEN footring with durable chrome outer-ring and nylon support structure.
- Various seat heights, viz. 440-570mm (no footring), 580-680mm (with Nugen footring), 650-750mm (with Nugen footring), 680-810mm (with Nugen footring), 750-880mm (with Nugen footring).
- 120Kg Weight Rating
- 4-Star Ergonomic Rating
- 5 Year Warranty

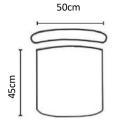
#### **ECOFORM SPECIFICATIONS**

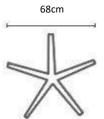
# EcoForm























# Why Compromise?

Are you suffering from lower back pain or can't you get comfortable in any chair? If so, then the Form Squared is the answer! The Form Squared is a design evolution of the ever popular original FORM task chair.

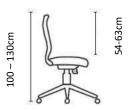
Recommended and endorsed by physiotherapists and ergonomists, the Form can be adjusted to suit ANY user. Unlike most other chairs, the Form's free-float mechanism allows the angle and height of the backrest, the seat angle, and the armrests to be independently adjusted and locked into the desired position. This allows the Form to be setup to suit even the most demanding of users. With recyclable components, the Form demonstrates Karo's commitment to both modern office chair design and environmental sustainability.

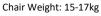
#### Features:

- Height adjustable backrest with a *Permanent Contact* that allows the backrest to either be in constant contact with the user, or locked in position.
- Free-Float Mechanism with an independently adjustable seat angle that can be locked in any desired position.
- Upholstered seat and back with automotive grade high-density moulded foam.
- Choice of armrests, including GALAXY and 4D STAR adjustable arms, or TRIAD fixed height armrests.
- 680mm diameter black nylon 5 star base with 60mm castors for improved maneuvrability.
- Karo's unique rigid NUGEN footring with durable chrome outer-ring and nylon support structure.
- Various seat heights, viz. 440-570mm (no footring), 580-680mm (with Nugen footring), 650-750mm (with Nugen footring), 680-810mm (with Nugen footring), 750-880mm (with Nugen footring).
- 120Kg Weight Rating
- 4-Star Ergonomic Rating
- 5 Year Warranty

#### FORM SPECIFICATIONS

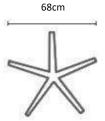
#### Form Squared























## **Delta Task Chair**

The DELTA Task chair has a classic functional design! High performance automotive grade, moulded foam is used for the seat upholstery. Multiple seat height options are available. The draughting chair also has the uniquely stable Karo Footring. The DELTA Task chair has an ergonomically contoured back which is easily adjusted so that the user can find a comfortable position from which to work.

#### Features:

- Upholstered backrest with integral lumbar support.
- Ergonomic, height adjustable backrest.
- Back tilt and height adjustment mechanism.
- Upholstered seat with automotive grade <u>high-density moulded foam</u>.
- One-touch height adjustment.
- Optional Adjustable armrests with 2 degrees of freedom and polyurethane pad.
- 640mm diameter black nylon 5 star base with 60mm castors for improved maneuvrability.
- Various seat heights, viz. 440-570mm (no footring), 680-810mm (with Karo Draughting Footring), 750-880m (with Karo Draughting Footring).
- 120Kg Weight Rating
- 3-Star Ergonomic Rating
- 5 Year Warranty

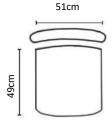
#### **DELTA SPECIFICATIONS**

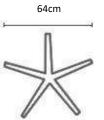
#### Delta













BONNETT GLOBAL SOURCING

Bev Bonnett: bev@bonnettgs.co.za m: +27 74 145 8002

Don Kriel: don@bonnettgs.co.za m: +27 82 780 6538

www.bonnettgs.co.za